Delhi Police Public School Holiday Home Work Class KG Session - 2025-26







It's time to smile and play.... My holidays are here again. Wow! I am waiting for this lovely day. I will have lots of fun. Hiding away from the bright sun.



Summer holidays are that time of the year when you get an opportunity to spend quality time with your child. Following are a few activities which will help you make the best utilisation of the summer holidays.

1. 1 Landua

- Encourage your child to converse in English.
- Narrate simple stories to your child; ask to recall some characters and incidents of the story by asking simple questions related to the story.
- Encourage your child to use Magic words like 'thank you', 'please', 'sorry', 'excuse me'.
- Make him/her learn to write his/her name.

2. Physical Development



- Make your child do simple exercises to maintain physical fitness.
- Introduce the benefits of Yoga and practice simple asanas with your child.
- Encourage your child to eat healthy food and drink lots of water during Summer season.
- Play dough is great for strengthening hand muscles. Squash it, squeeze it and pound it! Rolling out play dough with both hands together is good for coordination as well as for exercising the hand and wrist muscle.

3. Summer Season Activity



• Beat the heat- Lets keep ourselves cool by having a Beach/Pool party.

Use hats/goggles/umbrellas/bath tub/buckets/swimming pool and enjoy the party.

• Summer collage- Make a collage on an A4 sheet with pictures from magazines/old books about things that we see/use/eat/drink/ wear in the summer season.




- Making lemonade/Mango shake/ice cream shake with the help of your parents and enjoy drinking it.
- Click a picture of your child making lemonade/mango shake/ice cream shake.
- Make a photo frame using waste materials such as cardboard, ice cream sticks, straws etc



4. Me and My Family

Make a small album pasting pictures of yourself, your favourite food, your favourite cartoon, your favourite toy, your favourite colour and your favourite fruit.




• Make a family tree/train pasting pictures of yourself, your grandparents, your parents, brother and sister.



4Play Time

- Spend time with your children and try out the following activities:
- a. Treasure hunt/Memory game



Blindfold your child and hide any object in any corner of the house. Open the blindfold and ask your child to hunt for the hidden object.

b. Sorting Activity

Mix few pulses and dals and ask your child to separate them in various bowls.



*Little master chefs- Non flammable activity

Make different dishes like sandwiches, burgers, chat (fruit/ sprouts) with your parents help and enjoy eating.



5. Writing Practice

Follow the pattern and practice writing Letters, Numbers, Swar and Vyanjan.

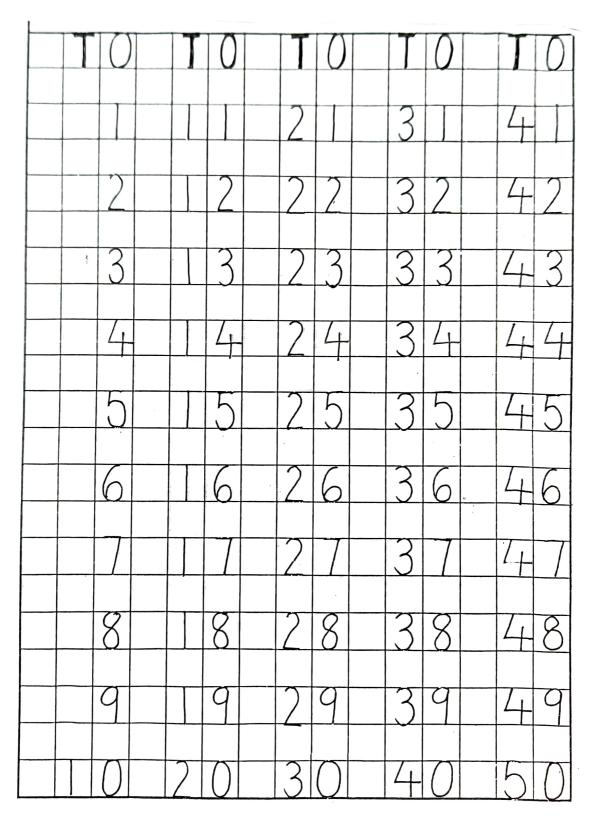
- 1. English- Letter Aa-Zz (Four line notebook)
- 2. Hindi- Vyanjan (five line notebook)
- 3. Maths- Numbers 1-20 (square box notebook)




Follow the Pattern

| Aa | Bb | Cc |
|---------------------------------------|----------------------------|------------|
| Dd | Ee | Ēk |
| | | |
| | | |
| | | 00 |
| · · · · · · · · · · · · · · · · · · · | | |
| | | R & |
| | | Uu |
| V v | Wus | <u>X x</u> |
| Yy | $\mathbb{Z}_{\mathcal{X}}$ | |

Follow this Pattern



Follow this pattern



| Follow this pattern | | | | | |
|---------------------|----------|----|----|-----|--|
| 4 | 29 | 9 | ध | डु. | |
| | Ę | J | झ | Ð | |
| | 9 | 5 | G | | |
| | 2 | G | e | σ | |
| <u> </u> | Ч. | 0 | 9- | J | |
| 2 | 7 | c | C | | |
| | <u> </u> | 2 | 6 | | |
| Q | > | φĪ | | | |
| | | | | | |

.


DELHI POLICE PUBLIC SCHOOL

Make your child learn the following:

What is your name? 1. Ans. My name is 2. What is your father's name? Ans. My father's name is 3. What is your mother's name? Ans. My mother's name is 4. What is the name of your school? Ans. The name of my school is Delhi Police Public School 5. In which class do you study? Ans. I study in KG class. 6. What do you say to your class teacher in the morning? Ans. We say good morning. 7. What do you say to your class teacher in the afternoon? Ans. We say Good Afternoon. 8. Name a few things you see in your classroom?

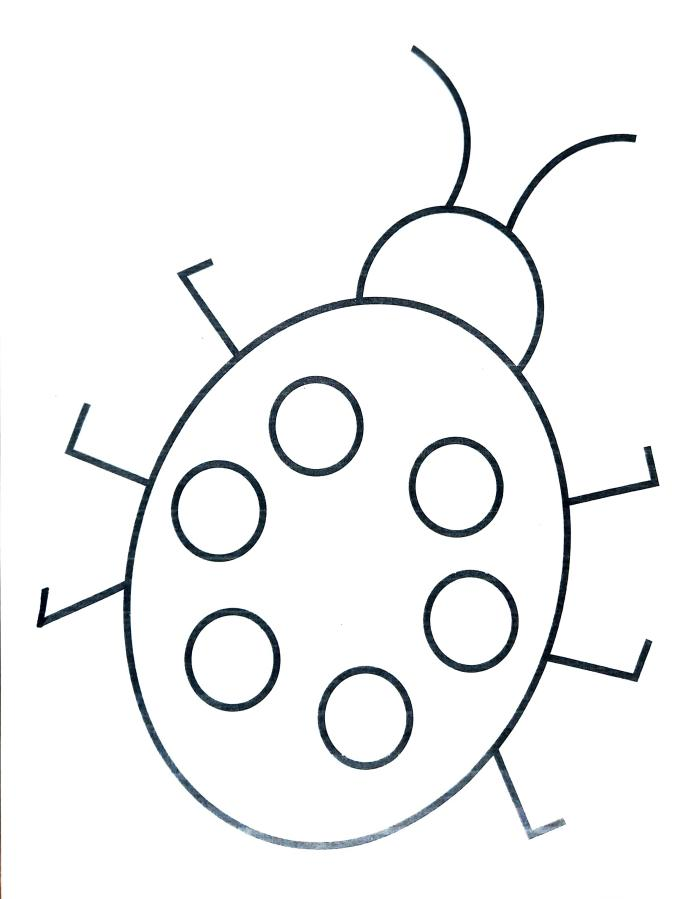
Ans. I see blackboard, table, chair, chalk and duster in the classroom.
9. What do you say when someone gives you a gift/anything?
Ans. We say thank you.

10. What do you say when you hurt someone by mistake? Ans. We say sorry.






Colour and decorate the ladybug with waste materials like buttons, bindis and coloured paper etc.



Colour and decorate the owl with pencil shavings and paste googly eyes.




Colour and decorate your birthday cake using stars, mirrors, glitters and multi coloured stones.


Use cloth pieces/ wool/crayon shavings in the snail and also paste googly eyes.



Paste cotton balls and googly eyes in the rabbit.



Colour and paste toffee wrappers in the jar to make it beautiful and attractive.



4 Story Time

There was a time when storybooks were the only means of entertainment for children. A decade or two ago, kids spend their time reading stories and role playing their favorite characters from the stories. However, time have changed now- in the age of internet, kids spend most of their time playing games on smartphones or watching cartoon or videos on Youtube. But if you want your kids to take a break from screens and experience your childhood, you can read short stories to them. By narrating stories to your kids, you will impart wisdom to them and also spend much needed quality time with them. We have a collection of some popular short stories with moral values that you can read to your kids.

(Read and enjoy the given stories)

4 Rhyme Time

Repetition of rhyme and rhythm can help children to develop language and communication skills. When actions are linked to words it helps boost motor skills and improves rhythm and movement.

Kindly make your child learn and recite the given rhymes.

WISHING YOU ALL HAPPY TIMES TOGETHER!!

THE THIRSTY CROW

One hot day, a thirsty crow flew all over the fields looking for water. For a long time, she could not find any. She felt very weak, almost giving up hope.

Suddenly, she saw a water jug below her. She flew straight down to see if there was any water inside. Yes, she could see some water inside the jug!

The crow tried to push her head into the jug. Sadly, she found that the neck of the jug was too narrow. Then she tried to push the jug down for the water to flow out. She found that the jug was too heavy.

The crow thought hard for a while. Then looking around her, she saw some pebbles. She suddenly had a good idea. She started picking up the pebbles one by one, dropping each into the jug. As more and more pebbles filled the jug, the water level kept rising. Soon it was high enough for the crow to drink. Her plan had worked!



If you try hard enough, you may soon find an answer to your problem.

THE MILKMAID

A milkmaid was on her way to the market to sell some milk from her cow. As she carried the large jug of milk on top of her head, she began to dream of all the things she could do after selling the milk.

"With that money, I'll buy a hundred chicks to rear in my backyard. When they are fully grown. I can sell them at a good price at the market."

As she walked on, she continued dreaming, "Then I'll buy two young goats and rear them on the grass close by. When they are fully grown, I can sell them at an even better price!"

Still dreaming, she said to herself, "Soon, I'll be able to buy another cow, and I will have more milk to sell. Then I shall have even more money..."

With these happy thoughts, she began to skip and jump. Suddenly she tripped and fell. The jug broke and all the milk spilt onto the ground.

No more dreaming now, she sat down and cried.

Do not count your chickens before they are hatched.



THE MONKEY AND THE DOLPHIN

One day long ago, some sailors set out to sea in their sailing ship. One of them brought his pet monkey along for the long journey.


When they were far out at sea, a terrible storm overturned their ship. Everyone fell into the sea, and the monkey was sure that he would drown. Suddenly a dolphin appeared and picked him up.

They soon reached the island and the monkey came down from the dolphin's back. The dolphin asked the monkey, "Do you know this place?"

The monkey replied, "Yes, I do. In fact, the king of the island is my best friend. Do you know that I am actually a prince?"

Knowing that no one lived on the island, the dolphin said, "Well, well, so you are a prince! Now you can be a king!"

The monkey asked, "How can I be a king?"



As the dolphin started swimming away, he answered, "That is easy. As you are the only creature on this island, you will naturally be the king!"

Those who lie and boast may end up in trouble.

THE FOX AND THE STORK

A selfish fox once invited a stork to dinner at his home in a hollow tree. That evening, the stork flew to the fox's home and knocked on the door with her long beak. The fox opened the door and said, "Please come in and share my food."

The stork was invited to sit down at the table. She was very hungry and the food smelled delicious! The fox served soup in shallow bowls and he licked up all his soup very quickly. However, the stork could not have any of it as the bowl was too shallow for her long beak. The poor stork just smiled politely and stayed hungry.

The selfish fox asked, "Stork, why haven't you taken your soup? Don't you like it?"

The stork replied, "It was very kind of you to invite me for dinner. Tomorrow evening, please join me for dinner at my home."

The next day, when the fox arrived at the stork's home, he saw that they were also having soup for dinner. This time the soup was served in tall jugs. The stork drank the soup easily but the fox could not reach inside the tall jug. This time it was his turn to go hungry.

A selfish act can backfire on you.



THE HARE AND THE TORTOISE

A tortoise one day met a hare who made fun of her. "My, my, you move so slowly, you will never get far!"

The tortoises, upset by the hare's manner, said, "Let's have a race and see who is faster."

The hare laughed and said, "You must be joking! But all right, we'll see who reaches the other side of the hill first." Off he ran, leaving the tortoise far behind.

After a while, the hare stopped to wait for the tortoise to come long. He waited and waited till he felt sleepy. "I might as well take a nap," he thought. "Even if she catches up with me, I can easily win the race." So he lay down under a shady tree and closed his eyes.

When the tortoise passed the sleeping hare, she walked on slowly but steadily. By the time the hare woke up, the tortoise was near the finishing line. He ran as fast as he could, but he could not catch up with the tortoise.

Slow and steady can win the race.

THE ANT AND THE DOVE

One hot day, an ant was searching for some water. After walking around for some time, she came to a spring.

To reach the spring, she had to climb up a blade of grass. While making her way up, she slipped and fell into the water.


She could have drowned if a dove up a nearby tree had not seen her. Seeing that the ant was in trouble, the dove quickly plucked off a leaf and dropped it into the water near the struggling ant. The ant moved towards the leaf and climbed up there. Soon it carried her safely to dry ground.

Just at that time, a hunter nearby was throwing out his net towards the dove, hoping to trap it.

Guessing what he was about to do, the ant quickly bit him on the heel. Feeling the pain, the hunter dropped his net. The dove was quick to fly away to safety.

One good turn deserves another.





l'm a Little Tea Pot

I'm a little teapot, short and stout Here's my handle *(place hand on hip)* Here's my spout *(stick your other arm out straight)* When I get all steamed up, hear me shout Just tip me over and pour me out *(lean over with your spout arm)*

Head Shoulders Knees and Toes

This fun nursery rhymes has gestures as well. Touch each body part as you sing the song for more interactive learning! Kids will love it.

Head, shoulders, knees and toes, Knees and toes. Head, shoulders, knees and toes, Knees and toes. And eyes, and ears, and mouth, and nose. Head, shoulders, knees and toes, Knees and toes. (Repeat)

Teddy bear, Teddy Bear

This nursery rhyme has lots of actions so make sure you follow along to make it even more fun!

Teddy bear, teddy bear, Turn around! Teddy bear, teddy bear, Touch the ground! Teddy bear, teddy bear, Jump up high! Teddy bear, teddy bear, Touch the sky!

Teddy bear, teddy bear, Bend down low! Teddy bear, teddy bear, Touch you toes! Teddy bear, teddy bear, Turn out the light! Teddy bear, teddy bear, Say good night!

This Is My Father

This is my father Good and kind, This is my mother With a gentle mind. This is my brother, Grown so tall, This is my sister Playing with her doll. This is the baby yet to grow, This is the family standing in a row.

One, Two, Three, Four, Five

One, two, three, four, five Once I caught a fish alive, Six, seven, eight, nine, ten, Then I let it go again.

Why did you let it go? Because it bit my finger so. Which finger did it bite? This little finger on my right.

Row, Row, Row Your Boat

Row, row, row your boat Gently down the stream, Merrily, merrily, merrily, merrily Life is but a dream.

Row, row, row your boat Gently down the brook, If you catch a little fish, Please let it off the hook.